## **Panasonic** CONNECT

# PT-EZ770 Series

PT-**EZ770**Z/PT-**EZ770**ZL PT-**EW730**Z/PT-**EW730**ZL PT-**EX800**Z/PT-**EX800**ZL














WUXGA PT-**EW730**Z/ZL | **7,000 lm** | **5,000 : 1 WXGA** PT-EX800Z/ZL 7,500 lm 5,000:1 XGA







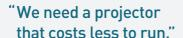
"We need collaborative performance—it has to play nice with our system."

>> Seamless System Integration



"I need bright and vivid pictures without dimming the lights."

>> Brilliant Imaging Performance



>> Lower Maintenance and Running Cost



"I need something that's flexible enough for any situation."

>> Flexible Installation and Control

The PT-EZ770 Series serves up brilliantly clear images in bright rooms with up to WUXGA (1920 x 1200) resolution. Installed singly or as part of a collaborative network in business meeting rooms, lecture halls, classrooms, or larger venues, you'll find setup and operation to be extremely easy with fewer cables and greater levels of automation. And with extended maintenance periods and improved power efficiency, class-leading projection is well within your budget.



### Brilliant Imaging Performance

### High Brightness and Contrast

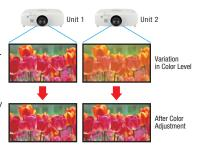
Despite its sleek and compact dimensions, the PT-EZ770 Series delivers class-leading brightness of up to  $7,500~\text{Im}^{*1}$  with a contrast ratio of 5,000:1. The iris automatically adjusts to suit ambient lighting conditions.

### WUXGA Resolution for Lustrous Full HD Images

With native WUXGA 1920 x 1200-pixel widescreen resolution, the PT-EZ770Z/ZL is capable of displaying Full HD video from Blu-ray Disc and other sources in beautifully rich, vivid detail.

### Color Adjustment Function

A color adjustment function allows you to easily correct for slight variations in the color reproduction range of individual units set up for multiple projection, particularly in side-by-side configuration. Correction is performed on 3 colors or 7 colors.



### DICOM-Compatible for Medical Presentations and Training

The PT-EZ770 Series is compatible with DICOM standards for

presentations relating to medicine. DICOM Simulation Mode reproduces complex images, such as x-rays, with exceptionally high

levels of detail and contrast.





### Brilliant Images in Brightly Lit Rooms

Panasonic's Daylight View Basic technology resolves hidden details in dark images that are normally difficult to see in bright conditions. Using an ambient light sensor, Daylight View Basic adjusts halftone color and brightness to suit

the room. Resulting images are clear, bright, and easy to





### Additional Imaging Features

- · Side-by-side and Picture-in-Picture Mode for simultaneous multi-source viewing
- · Inorganic LCD materials used to maintain image quality longer

### Flexible Installation and System Integration

### Powered Lens Shift, Zoom, and Focus

Unlike other projectors in its class, the PT-EZ770 Series has powered vertical and horizontal lens shift, zoom, and focus capabilities, allowing you full control of picture adjustment via remote control.

### Integrated DIGITAL LINK and DisplayPort Connections

DIGITAL LINK bundles uncompressed Full HD video, analog A/V, and Ethernet/RS-232C control commands through a single cable for distances of up to 100 m (328 ft). As well as cutting costs, DIGITAL LINK is easier to install. DisplayPort, meanwhile, enables a single high-bandwidth connection to the latest PCs while our optional Digital Interface Box connects multiple source devices to the projector, routing signals via a single CAT5e cable for fast

### Crestron Connected™ and PJLink™ Integration

Models in the PT-EZ770 Series seamlessly integrate into an existing projection system controlled by Crestron Connected™ software. The PJLink™ Class 1 and

## **PJLink**<sup>TM</sup>

### Exceptionally Easy to Use

input switching via remote control.

• Offers a wider range of easy-change lenses to suit every space

AMX system control standards are also supported.

Mechanical lens shutter prevents light leakage when on standby

- · Mounting flexibility with 360° cabinet rotation and lens-centered design
- Corner keystone correction for angled projection situations
- Expanded connectivity with HDMI, DVI-D, DisplayPort, DIGITAL LINK, RGB, and RS-232C terminals
- · Audio passthrough on standby when connected to an audio system
- · Universal system control via web browser from any computer
- Automated email error notification to remote projector operators
- Multiple projector control from one computer using Panasonic Multi Projector Monitoring & Control software
- · Set projector network operation schedules remotely
- Anti-theft measures include customizable startup logo, passwords, and security bar
- Powerful built-in 10 W monaural speaker for clear and accurate sound
- · Closed caption decoder included (NTSC only)









### Lower Maintenance and Running Costs

### Dust-Resistant Cabinet and Long-Life Eco Filter

The PT-EZ770 Series offers excellent resistance the effects of dust, extending maintenance to 15,000 hours\*2 for the Eco Filter (which may washed and reused\*3). The cabinet incorporates a straight

airflow path, extensive optical shielding, and improved sealing for the Eco Filter and electrostatic Micro Cut Filter to keep the projector running clean and bright.



### Lamp Replacement Cycle of up to 4,500 Hours\*4

Users need not pay for higher brightness and imaging quality with increased running costs. The PT-EZ770 Series has a recommended lamp replacement cycle of up to 4,500 hours\*4, delivering considerable savings over the life of the product.

#### Intelligent Lamp Control Reduces Power Consumption

When in Auto Mode, Intelligent Lamp Control manages lamp output levels in real time, reducing power by up to 58%\*5 when maximum output is not needed (in darker scenes, for example). Shift correction technology preserves the optimal color balance as lamp output fluctuates.

#### Save Power, Time, and Money

- Power-saving Eco Standby Mode draws just 0.3 W of power\*6
- Eco management functions are easily adjusted to suit conditions via the ECO remote control button
- Ecologically conscious design with full RoHS compliance
- Easy lamp and air-filter replacement with unit installed on ceiling
- Direct Power Off function enables safe projector shutdown via breaker
- · Ultra-Quiet Operation with only 29 dB\*7 of noise on ECO 2 mode

#### Projection distance

PT-EZ770Z/ZL unit: mm (feet)

Diagonal				Proj	Height from the edge of screen to center of lens (H)						
image size	ET-ELW20		Standard lens		ET-ELT20		ET-ELT21		ET-ELW21	FT 51 W00/6: 1 1/	
Throw ratio	1.3-	1.7:1	1.7-2	2.8:1	2.8-4	4.6:1	4.6-	7.2:1	0.8:1	ET-ELW20/Standard/ ET-ELT20/ET-ELT21	ET-ELW21
(16:10 aspect ratio)	min.(wide)	max.(tele)	min.(wide)	max.(tele)	min.(wide)	max.(tele)	min.(wide)	max.(tele)	fix	LI-LLIZO/EI-ELIZI	
40"	1017 (3.3)	1407 (4.6)	1357 (4.5)	2354 (7.7)	2290 (7.5)	3807 (12.5)	3716 (12.2)	6029 (19.8)	629 (2.1)	-54 - 592 (-0.20 - 1.90)	269 (0.90)
50"	1285 (4.2)	1772 (5.8)	1710 (5.6)	2954 (9.7)	2891 (9.5)	4787 (15.7)	4698 (15.4)	7589 (24.9)	801 (2.6)	-67 - 740 (-0.20 - 2.40)	337 (1.10)
60"	1553 (5.1)	2137 (7.0)	2063 (6.8)	3554 (11.7)	3492 (11.5)	5767 (18.9)	5681 (18.6)	9149 (30.0)	973 (3.2)	-81 - 888 (-0.30 - 2.90)	404 (1.30)
70"	1822 (6.0)	2502 (5.2)	2416 (7.9)	4155 (13.6)	4093 (13.4)	6747 (22.1)	6663 (21.9)	10709 (35.1)	1145 (3.8)	-94 - 1037 (-0.30 - 3.40)	471 (1.50)
80"	2090 (6.9)	2867 (9.4)	2770 (9.1)	4755 (15.6)	4694 (15.4)	7727 (25.4)	7645 (25.1)	12269 (40.3)	1317 (4.3)	-108 - 1185 (-0.40 - 3.90)	538 (1.80)
90"	2358 (7.7)	3233 (10.6)	3123 (10.2)	5356 (17.6)	5295 (17.4)	8707 (28.6)	8627 (28.3)	13829 (45.4)	1488 (4.9)	-121 - 1333 (-0.40 - 4.40)	606 (2.00)
100"	2626 [8.6]	3598 (11.8)	3476 (11.4)	5956 (19.5)	5896 (19.3)	9687 (31.8)	9609 (31.5)	15389 (50.5)	1660 (5.5)	-135 - 1481 (-0.40 - 4.90)	673 (2.20)
120"	3162 (10.4)	4328 (14.2)	4182 (13.7)	7157 (23.5)	7098 (23.3)	11647 (38.2)	11573 (38.0)	18509 (60.7)	2004 (6.6)	-162 - 1777 (-0.50 - 5.80)	808 (2.60)
150"	3967 [13.4]	5423 (17.8)	5241 (17.2)	8959 (29.4)	8901 (29.2)	14587 (47.9)	14520 (47.6)	23189 (76.1)	2519 (8.3)	-202 - 2221 (-0.70 - 7.30)	1010 (3.30)
200"	5308 (17.4)	7249 (23.8)	7006 (23.0)	11961 (39.2)	11906 (39.1)	19487 (63.9)	19431 (63.7)	30988 (101.7)	3378 (11.1)	-269 - 2962 (-0.90 - 9.70)	1346 (4.40)
250"	6649 (21.8)	9074 (29.8)	8771 (28.8)	14963 [49.1]	14911 (48.9)	24387 (80.0)	24341 (79.9)	38788 (127.3)	4237 (13.9)	-337 – 3702 (-1.10 – 12.10)	1683 (5.50)
300"	7989 (26.2)	10900 (35.8)	10537 (34.6)	17965 (58.9)	17917 (58.8)	29287 (96.1)	29252 (96.0)	46588 (152.8)	5096 (16.7)	-404 - 4442 (-1.30 - 14.60)	2019 (6.60)
350"	9330 (30.6)	12725 (41.7)	12302 (40.4)	20968 (68.8)	20922 (68.6)	34187(112.2)	34163 (112.1)	54388 (178.4)	5954 (19.5)	-471 - 5183 (-1.50 - 17.00)	2356 (7.70)
400"	10671 (35.0)	14551 (47.7)	14067 (46.2)	23970 (78.6)	23927 (78.5)	39088 (128.2)	39073 (128.2)	62188 (204.0)	6813 (22.4)	-538 - 5923 (-1.80 - 19.40)	2692 (8.80)

PT-EW730Z/ZL unit: mm (feet)

Diagonal				Proj	ection distanc	e (L)		Height from the edge of screen to center of lens (H)			
image size	ET-E	ET-ELW20 Standard lens ET-ELT20 ET-ELT21 ET-E		ET-ELW21	FT F1.1400/G1 1 1/						
Throw ratio	1.3-	1.7:1	1.7-2	2.8:1	2.8-4	4.6:1	4.6-7	7.2:1	0.8:1	ET-ELW20/Standard/ ET-ELT20/ET-ELT21 ET-E	ET-ELW21
(16:10 aspect ratio)	min.(wide)	max.(tele)	min.(wide)	max.(tele)	min.(wide)	max.(tele)	min.(wide)	max.(tele)	fix	21 22120/21 22121	
40"	1030 (3.4)	1423 (4.7)	1378 (4.5)	2383 (7.8)	2320 (7.6)	3854 (12.6)	3764 (12.3)	6104 (20.0)	638 (2.1)	-54 - 592 (-0.20 - 1.90)	269 (0.90)
50"	1302 (4.3)	1792 (5.9)	1735 (5.7)	2991 (9.8)	2928 (9.6)	4845 (15.9)	4758 (15.6)	7683 (25.2)	812 (2.7)	-67 - 740 (-0.20 - 2.40)	337 (1.10)
60"	1574 (5.2)	2161 (7.1)	2093 (6.9)	3599 (11.8)	3536 (11.6)	5837 (19.2)	5752 (18.9)	9261 (30.4)	986 (3.2)	-81 - 888 (-0.30 - 2.90)	404 (1.30)
70"	1846 (6.1)	2530 (8.3)	2450 (8.0)	4207 (13.8)	4145 (13.6)	6829 (22.4)	6746 (22.1)	10840 (35.6)	1159 (3.8)	-94 - 1037 (-0.30 - 3.40)	471 (1.50)
80"	2118 (6.9)	2899 (9.5)	2807 (9.2)	4816 (15.8)	4753 (15.6)	7820 (25.7)	7740 (25.4)	12419 (40.7)	1333 (4.4)	-108 – 1185 (-0.40 – 3.90)	538 (1.80)
90"	2389 (7.8)	3268 (10.7)	3164 (10.4)	5424 (17.8)	5361 (17.6)	8812 (28.9)	8734 (28.7)	13997 (45.9)	1507 (4.9)	-121 - 1333 (-0.40 - 4.40)	606 (2.00)
100"	2661 (8.7)	3637 (11.9)	3521 (11.6)	6032 (19.8)	5970 (19.6)	9804 (32.2)	9728 (31.9)	15576 (51.1)	1681 (5.5)	-135 – 1481 (-0.40 – 4.90)	673 (2.20)
120"	3205 (10.5)	4375 (14.4)	4236 (13.9)	7248 (23.8)	7187 (23.6)	11787 (38.7)	11717 (38.4)	18733 (61.5)	2028 (6.7)	-162 - 1777 (-0.50 - 5.80)	808 (2.60)
150"	4020 (13.2)	5483 (18.0)	5307 (17.4)	9073 (29.8)	9012 (29.6)	14762 (48.4)	14699 (48.2)	23469 (77.0)	2550 (8.4)	-202 - 2221 (-0.70 - 7.30)	1010 (3.30)
200"	5380 (17.7)	7328 (24.0)	7093 (23.3)	12114 (39.7)	12054 (39.5)	19720 (64.7)	19670 (64.5)	31363 (102.9)	3419 (11.2)	-269 - 2962 (-0.90 - 9.70)	1346 (4.40)
250"	6739 (21.1)	9173 (30.1)	8879 (29.1)	15155 (49.7)	15095 (49.5)	24678 (81.0)	24640 (80.8)	39256 (128.8)	4288 (14.1)	-337 – 3702 (-1.10 – 12.10)	1683 (5.50)
300"	8098 (26.6)	11019 (36.2)	10665 (35.0)	18195 (59.7)	18137 (59.5)	29636 (97.2)	29611 (97.1)	47149 (154.7)	5156 (16.9)	-404 - 4442 (-1.30 - 14.60)	2019 (6.60)
350"	9457 (31.0)	12864 (42.2)	12450 (40.8)	21236 (69.7)	21179 (69.5)	34594 (113.5)	34581 (113.5)	55043 (180.6)	6025 (19.8)	-471 – 5183 (-1.50 – 17.00)	2356 (7.70)
400"	10816 (35.5)	14709 (48.3)	14236 (46.7)	24277 [79.6]	24221 (79.5)	39552 (129.8)	39552 (129.8)	62936 (206.5)	6894 (22.6)	-538 - 5923 (-1.80 - 19.40)	2692 (8.80)

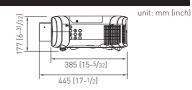
#### PT-EX800Z/ZL

unit: mm (feet)

Diagonal				Proj	ection distanc	e (L)				Height from the edge of screen to	center of lens (H)
image size	ET-ELW20		Standard lens		ET-ELT20		ET-ELT21		ET-ELW21		ET-ELW21
Throw ratio	1.3-1.7:1		1.7-2.8:1		2.8-4.6:1		4.6-7.2:1		0.8:1	ET-ELW20/Standard/ ET-ELT20/ET-ELT21	
(4:3 aspect ratio)	min.(wide)	max.(tele)	min.(wide)	max.(tele)	min.(wide)	max.(tele)	min.(wide)	max.(tele)	fix	L1-LL120/L1-LL121	
40"	972 (3.2)	1346 (4.4)	1301 (4.3)	2256 (7.4)	2191 (7.2)	3650 (12.0)	3555 (11.7)	5777 (19.0)	602 (2.0)	0 - 610 (0.0 - 2.0)	305 (1.00)
50"	1229 (4.0)	1696 (5.6)	1640 (5.4)	2832 (9.3)	2768 (9.1)	4590 (15.1)	4497 (14.8)	7274 (23.9)	767 (2.5)	0 - 762 (0.0 - 2.0)	381 (1.30)
60"	1486 (4.9)	2046 (6.7)	1979 (6.5)	3408 (11.2)	3344 (11.0)	5531 (18.1)	5439 (17.8)	8771 (28.8)	932 (3.1)	0 - 914 (0.0 - 3.0)	457 (1.50)
70"	1743 (5.7)	2396 (7.9)	2318 (7.6)	3984 (13.1)	3921 (12.9)	6471 (21.2)	6382 (20.9)	10268 (33.7)	1097 (3.6)	0 - 1067 (0.0 - 3.5)	533 (1.80)
80"	2000 (6.6)	2746 (9.0)	2657 (8.7)	4560 (15.0)	4497 (14.8)	7412 (24.3)	7324 (24.0)	11765 (38.6)	1262 (4.1)	0 - 1219 (0.0 - 4.0)	610 (2.00)
90"	2257 (7.4)	3096 (10.2)	2996 (9.8)	5136 (16.9)	5073 (16.6)	8353 (27.4)	8266 (27.1)	13262 [43.5]	1427 (4.7)	0 - 1372 (0.0 - 4.5)	686 (2.30)
100"	2514 (8.2)	3446 (11.3)	3335 (10.9)	5712 (18.7)	5650 (18.5)	9293 (30.5)	9208 (30.2)	14759 (48.4)	1592 (5.2)	0 - 1524 (0.0 - 5.0)	762 (2.50)
120"	3028 (9.9)	4146 (13.6)	4013 (13.2)	6864 (22.5)	6803 (22.3)	11174 (36.7)	11092 (36.4)	17753 (58.2)	1922 (6.3)	0 - 1829 (0.0 - 6.0)	914 (3.00)
150"	3799 (12.5)	5196 (17.0)	5030 (16.5)	8592 (28.2)	8532 (28.0)	13996 (45.9)	13918 (45.7)	22244 [73.0]	2417 (8.0)	0 - 2286 (0.0 - 7.5)	1143 (3.80)
200"	5084 (16.7)	6946 (22.8)	6725 (22.1)	11472 (37.6)	11414 (37.4)	18699 (61.3)	18629 [61.1]	29729 (97.5)	3242 (10.6)	0 - 3048 (0.0 - 10.0)	1524 (5.00)
250"	6369 (20.9)	8696 (28.5)	8420 (27.6)	14352 (47.1)	14296 (46.9)	23402 (76.8)	23339 (76.6)	37214 [122.1]	4067 (13.3)	0 - 3810 (0.0 - 12.5)	1905 (6.30)
300"	7654 (25.1)	10446 (34.3)	10115 (33.2)	17232 (56.5)	17178 (56.4)	28105 (92.2)	28050 (92.0)	44699 [146.7]	4892 (16.1)	0 - 4572 (0.0 - 15.0)	2286 (7.50)
350"	8939 (29.3)	12196 (40.0)	11810 (38.7)	20112 (66.0)	20060 (65.8)	32808 (107.6)	32760 (107.5)	52184 (171.2)	5717 (18.8)	0 - 5334 (0.0 - 17.5)	2667 (8.80)
400"	10224 (33.5)	13946 (45.8)	13505 (44.3)	22992 (75.4)	22942 (75.3)	37511 (123.1)	37471 [122.9]	59669 (195.8)	6542 (21.5)	0 - 6096 (0.0 - 20.0)	3048 (10.00)







### Optional accessories

Zoom lens ET-ELW20



Zoom lens ET-ELT20



Zoom lens ET-ELT21



ET-ELW21



Digital Interface Box





High-ceiling mount bracket

ET-PKE200H

Note: ET-PKE200H used in combination with ET-PKE200B (sold separately).



Low-ceiling mount bracket







Replacement lamp unit







Replacement filter unit

<sup>\*</sup>¹ The PT-EX800Z/ZL has 7,500 lm, PT-EW730Z/ZL 7,000 lm, and PT-EZ770Z/ZL 6,500 lm of brightness. \*² The usage environment affects the duration of the filter. \*³ When washing, please follow the procedures listed in the operating instructions. We also recommend replacing the filter after it has been washed and reused twice. If the filter is not sufficiently clean after washing, replace it with a new one. \*\* With lamp power set to ECO 2. Up to 4,000 hours with lamp power set to Normal. Lamp duration is affected by the usage environment. \*\* With lamp mode set to Auto. \*6 When the Standby Mode is set to ECO, network functions such as Power On via LAN will not operate. Also, only certain commands can be received for external control using the serial terminal. \*\* 31 dB with lamp power set to ECO 1. 37 dB with lamp power set to Normal.

Model	ions	DT_E77707/E77707I	DT_EW7207/EW7207I	DT_EV9007/EV90071							
Power supply		PT-EZ770Z/EZ770ZL         PT-EW730Z/EW730ZL         PT-EX800Z/EX800ZL           100-240 V AC. 50/60 Hz         PT-EX800Z/EX800ZL									
Power cons	•	590 W (0.3 W with Standby Mode set to ECO*1, 10 W with Standby Mode set to Normal, 37 W with In Standby Mode of Audio Setting set to ON)	575 W (0.3 W with Standby Mode set to ECO*1, 10 37 W with In Standby Mode of Audio Setting set t								
LCD panel Panel size		19.0 mm (0.76") diagonal (16:10 aspect ratio)	19.0 mm (0.76") diagonal (16:10 aspect ratio)	20.0 mm (0.79") diagonal (4:3 aspect ratio)							
	Display method	Transparent LCD panel (x 3, R/G/B)									
	Drive method	Active matrix									
	Pixels	2,304,000 (1,920 × 1,200) × 3, total of 6,912,000 pixels	1,024,000 (1,280 × 800) × 3, total of 3,072,000 pixels	786,432 (1,024 × 768) × 3, total of 2,359,296 pixels							
Lens		PT-EZ770Z/EW730Z/EX800Z: powered zoom (1.7-2.8:1), powered focus F 1.7-2.3, f 26.9-45.4 mm, PT-EZ770ZL/EW730ZL/EX800ZL: optional powered zoom/focus and fixed-focus lens									
Lamp		400 W UHM lamp × 1									
	cement cycle	3,000 hours*2 (lamp power: Normal), 4,000 hours*	<sup>2</sup> [lamp power: ECO 1], 4,500 hours* <sup>2</sup> (lamp power								
Screen size		1.02–10.16 m (40–400 in), 16:10 aspect ratio		1.02–10.16 m (40–400 in), 4:3 aspect ratio							
Brightness*	*3	6,500 lm (lamp power: Auto/Normal, Dynamic Mode, standard lens)	7,000 lm (lamp power: Auto/Normal, Dynamic Mode, standard lens)	7,500 lm (lamp power: Auto/Normal, Dynamic Mode, standard lens)							
	orner uniformity*3	90 %									
Contrast*3		5,000:1 (full on/full off, lamp power: Auto, Iris: ON)		100/ 7/0 : 1 /:							
Resolution		1,920 × 1,200 pixels (Input signals that exceed this resolution will be converted to 1,920 × 1,200 pixels.)	1,280 × 800 pixels (Input signals that exceed this resolution will be converted to 1,280 × 800 pixels.)	1,024 × 768 pixels (Input signals that exceed this resolution will be converted to 1,024 × 768 pixels.)							
Scanning frequency	DVI-D/HDMI/DisplayPort/ DIGITAL LINK	Dot clock: 25 MHz-162 MHz (VGA: 640 x 480 pixels	Dot clock: 25 MHz-162 MHz (VGA: 640 x 480 pixels to WUXGA: 1,920 x 1,200 pixels, VESA CVT-RB compliant, com								
	RGB (analog)	fH: 15 kHz – 91 kHz, fv: 24 Hz – 120 Hz, dot clock: up to 162 MHz									
	YPBPR (YCBCR)	fh: 31.50 kHz, fv: 60 Hz [480p [525p]]       fh: 33.75         fu: 15.63 kHz, fv: 50 Hz [576i [625i]]       fh: 28.13         fh: 31.25 kHz, fv: 50 Hz [576p [625p]]       fh: 28.13         fh: 45.00 kHz, fv: 60 Hz [720 [750]/60p]       fh: 27.00	Hz [480p [525p]]								
	Video/YC	fh: 15.75 kHz, fv: 60 Hz [NTSC/NTSC4.43/PAL-M/PA									
Optical axis	shift	Vertical ±60 %, horizontal ±10 % from center of scr	een (powered)*4	Vertical ±50 %, horizontal ±10 % from center of screen (powered)*4							
Keystone co	orrection range	Vertical: ±40°*5, horizontal: ±30°*6									
nstallation		Ceiling/floor, front/rear									
Built-in spe	aker	3.7 cm round shape × 1, output power: 10.0 W (monaural)									
Terminals		DVI-D IN: DVI-D 24-pin x 1 (DVI 1.0 compliant, compatible with HDCP, compatible with single link only)  HDMI IN: HDMI 19-pin x 1 (Deep Cotor, compatible with HDCP), audio signal: Linear PCM (Sampling frequency: 48 kHz/44.1 kHz/32 kHz)									
		DisplayPort IN: DisplayPort 20-pin x 1 (DisplayPort 1.1, compatible with HDCP), audio signal: Linear PCM (Sampling frequency: 46 kHz/44.1 kHz/32 kHz)  DisplayPort IN: DisplayPort 20-pin x 1 (DisplayPort 1.1, compatible with HDCP), audio signal: Linear PCM (Sampling frequency: 48 kHz/44.1 kHz/32 kHz)									
		RGB 1 IN: D-sub HD 15-pin (female) x 1									
		RGB 2 IN: BNC × 5 (RGB/Y • PB (CB) • PR (CR) × 1), shared with VIDEO IN (S-video/composite video)									
		VIDEO IN: Pin jack x 1									
		MONITOR OUT: D-sub 15-pin (female) x 1 (not compatible with all inputs)									
		AUDIO IN: Pin jack (L/R) x 1, M3 x 2									
		AUDIO OUT: M3 x 1 (variable)									
		SERIAL IN: D-sub 9-pin (female) x 1 for external control									
		REMOTE IN: M3 × 1 for wired remote control									
		REMOTE IN 2: D-sub 9-pin (female) x 1 for external control									
		LAN: RJ-45 × 1 for network connection, DIGITAL LINK, 100Base-TX, compatible with PJLink™  37 dB (lamp power: Normal), 31 dB (lamp power: ECO 1), 29 dB (lamp power: ECO 2)									
Du a matte 11	-:*3	1 37 (IB IIAMD DOWER: NORMALL 31 dB IIAMD DOWER: F	:CO 1), 29 dB (lamp power: ECU 2)								
	oise*3										
Filter		× 1, replacement cycle: up to 15,000 hours*8									
Filter Mechanical	shutter	× 1, replacement cycle: up to 15,000 hours*8 Yes									
Filter Mechanical Cabinet mat	shutter terials	× 1, replacement cycle: up to 15,000 hours*8  Yes  Molded plastic (PC + ABS)	1 (20-7/8 × 6-31/9)*9 × 17-1/2 in I (with sunnlied lene)								
Filter Mechanical Cabinet mat	shutter	× 1, replacement cycle: up to 15,000 hours*8 Yes									
Filter Mechanical Cabinet mat Dimensions	shutter terials	× 1, replacement cycle: up to 15,000 hours*8  Yes  Molded plastic (PC + ABS)  PT-EZ770Z/EW730Z/EX800Z: 530 × 177*9 × 445 mm	mm (20-7/8 × 6-31/32*9 × 15-5/32 in) (without lens)								
Weight*7	shutter terials	× 1, replacement cycle: up to 15,000 hours*8  Yes  Molded plastic (PC + ABS)  PT-EZ770Z/EW730Z/EX800Z: 530 × 177*9 × 445 mm PT-EZ770ZL/EW730ZL/EX800ZL: 530 × 177*9 × 385	mm (20-7/8 × 6-31/32*9 × 15-5/32 in) (without lens) s), approximately 9.8 kg (21.6 lbs) (without lens)	on)							

<sup>\*</sup>¹ When the Standby Mode is set to ECO, network functions such as Power On via LAN will not operate. Also, only certain commands can be received for external control using the serial terminal.
\*² The values above are maximum values when they are used in cycles of being turned on for 2 hours and off for 0.25 hours. When the lamps are turned on and off more frequently, the lamp replacement cycle is shortened. The usage environment affects the lamp replacement cycle. \*³ Measurement, measuring conditions, and method of notation all comply with ISO 21118 international standards. \*⁴ The axis shift function cannot be used with the ET-ELW21. \*⁵ With vertical correction only. \*⁵ With horizontal correction only. \*⁴ Average value. May differ depending on the actual unit. \*⁵ The usage environment affects the duration of the filter. \*⁵ With legs at shortest position. \*¹⁰ The operating temperature range is 0 °C to 40 °C (32 °F to 104 °F) when used at altitudes between 1,400 m and 2,700 m (4,593 ft to 8,858 ft) above sea level. When operating temperature exceeds 40 °C (35 °C at high altitude), lamp power may automatically switch to ECO 2 in order to protect the projector.

Models with an \*L" designation are sold without a lens.

### **Panasonic CONNECT**

Weights and dimensions shown are approximate. Specifications and appearance are subject to change without notice. Product availability differs depending on region and country. This product may be subject to export control regulations. The projection distances and throw ratios given in this leaflet are for use only as guidelines. For more detailed information, please consult the dealer form whom you are purchasing the product. The terms HDMI and HDMI HIgh-Definition Multimedia Interface, and the HDMI Logo are trademarks or registered trademarks of HDMI Loensing Administrator, [nc. in the United States and other countries. Trademark PLIInk is a trademark applied for trademark rights in Japan the United States of America and other countries and areas. DisplayPort" is a trademark or registered trademark of the Video Electronics Standards Association. All other trademarks are the property of their respective trademark owners. Projection images simulated. © Panasonic Connect Co., Ltd. 2022. All rights reserved.



For more information about Panasonic projectors, please visit: Projector Global Website – https://panasonic.net/cns/projector/ Facebook – www.facebook.com/panasonicprojectoranddisplay YouTube – www.youtube.com/user/PanasonicProjector

Note: Following the shift of the Panasonic Group to a holding company system, the Connected Solutions Company of the Panasonic Corporation has changed to **Panasonic Connect Co., Ltd.** as of April 1, 2022.